

17.3.2020

Dear parents/carers,

We are anticipating being closed due to coronavirus at some point. As a result we want to share work that your child/children can do at home when this times arrives. We send this now as we are unsure of the date of closure and we want to be prepared.

We hope learning at home will support children in keeping core skills sharp and continuing learning behaviours which will support them on their return to school.

We have looked at a variety of on online resources and have selected those from Teacher's Pet. We have selected Teacher's Pet as the activities are varied and the company have stated they will create new work packs for children **if** schools are shut for longer than two weeks.

There are maths, reading and some writing activities within the resources for you to select/work through. Information on how to access these follows. We will send hard copies of these resource packs home today to parents who do not have e-mail. If anyone else needs a hard copy of this work please phone the school as soon as possible and we will be happy to provide it.

We suggest children:

- Complete a maths, reading, writing task daily from the pack.
- Children in all years use their mathletics log-in to undertake 20+ minutes work daily.
- Children in KS2 are asked to use their login for Times Table Rock stars daily for 10+ minutes.
- Children in KS1 are suggested to use Phonics Play for 15+ minutes daily too. When schools shut officially, Phonics Play will give free access to their reading/spelling based games/activities. You can use the school log in too (we have a 30 user use on Phonics Play so if you experience difficulties please take advantage of their free access):

User Name: Eastington

Password: lion123

• Specific children with logins to Nessy are suggested to use it for 15+ minutes daily too.

There are many additional printable resources to be found on Twinkle too which is offering free access to parents for a month if schools close. Setting this up is really easy to do - go to <u>www.twinkl.co.uk/offer</u> and enter the code UKTWINKLHELPS

Many thanks for your continued support,

Please find below instructions on how to access the resources from the website "Teacher's Pet" where you will find a daily set of activities to support your children's learning for when schools close.

Go to the website tpet.co.uk

Click on "Join Now!"

Teacher's Pet	✓ Join Now! ★ NEW ★ ▼ Early Years ▼ Age 5 - 7	• Age 8 - 11 • LOGIN

Click on Login/sign up

Teacher's Pet	✔ Join Now! ★ NEW ★ ~ Ei	arly Years 🗸 Age 5 – 7 🗸 Age	28-11 ~ LOGIN	
	MEMBERSHIP			
Please login or sign up before choosing a membership level.				
LOGIN / SIGN UP				

Scroll down and click "sign up now".

4	Email	J
	Password	
	LOGIN	
	Lost Password?	
	LUST Password?	
	Don't Have an account?	
	SIGN UP NOW	
	*	

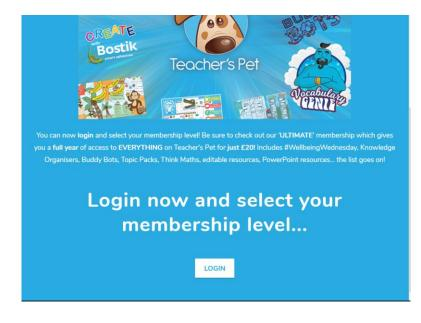
Choose your login details and click register.

🔒 Name		
🖂 Email		
Passwor Minimum 8 char	rd racters with at least 1 uppercase character and 1 number.	
🔒 Confirm	Password	
Would you I	like to receive updates, offers and news via email? (No spam, we promise!)	
	REGISTER	

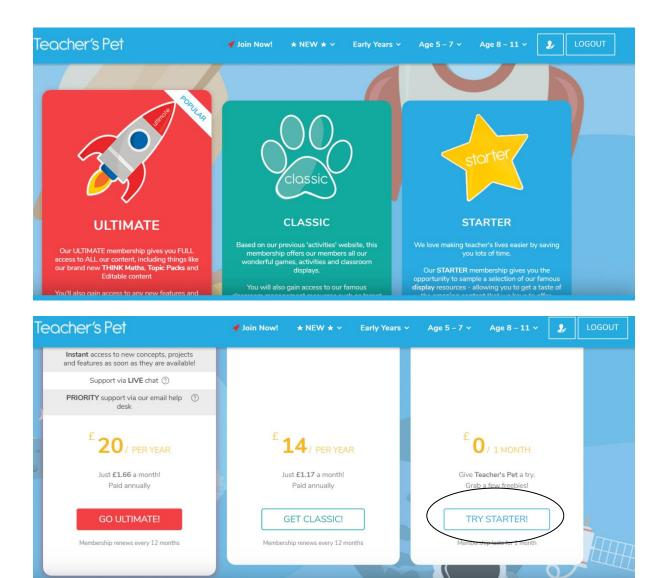
You will then have to wait for a confirmation email with a link to click to verify your email address.

Click on the link and this page will open.

Login with your chosen details.



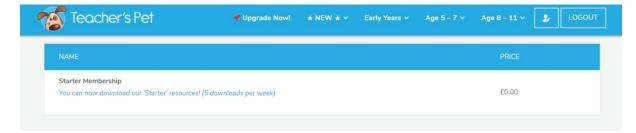
Choose the starter membership



You will be taken to a checkout – check the box to agree to the T's and C's and click on free download.

👩 Teacher's Pet	🜱 Join Now!	★ NEW ★ ~	Early Years ~	Age 5 – 7 🗸	Age 8 – 11 v	2	LOGOUT	👚 1 ITEMS
Starter Membership			£0.00		U R	emove		
							Total	£0.00
		Lagree to the ter	Show Terms	privacy policy				
			use Total: £0.00					
		FR	EE DOWNLOAD					

When it goes through, you should have a message as follows.



Click on the hyperlink and it will take you to the latest resources page. The revision packs are split into upper and lower KS2, KS1 and EYFS. Click on the one you need and when you open the file, you will see a range of activities for 10 days.



If they are not on the latest resources homepage, you can get to them by clicking on the red banner.

